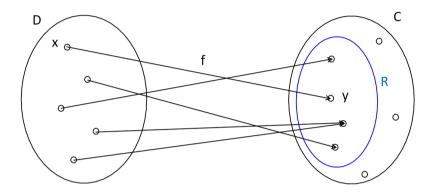
# **Function**

### **Definition and examples**

Def.: A function f is a rule that assigns to each element x in a set D exactly one element y in a set C.

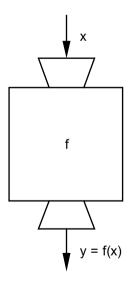


The function f maps the set D onto the set C.

f: D 
$$\rightarrow$$
 C  
  $x \mapsto y = f(x)$  ("f of x")

The set D is the **domain**, the set C is the **codomain**, and the set R is the **range** of the function f.

The element y is the **image** of the element x. or (if D and C are number sets): y is the **value** of f at the position x.

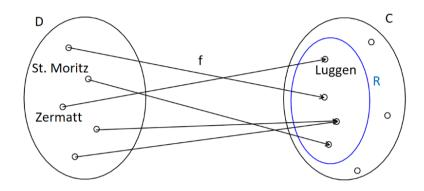


Ex.: 1. D = set of all Swiss holiday resorts

C = set of all human beings

 $f: D \rightarrow C$ 

 $r \mapsto h = f(r) = director of holiday resort r$ 



2. D = set of all countries of the world

C = set of all towns and cities of the world

 $f: D \rightarrow C$ 

 $c \mapsto t = f(c) = capital of country c$ 

3. Cable car company

 $D = \mathbb{N}$  (= set of natural numbers)

 $C = \mathbb{R}$  (= set of real numbers)

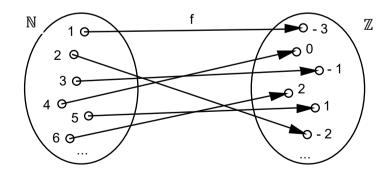
 $n \mapsto r = f(n) = \text{revenue (in CHF)}$  when n tickets are sold

4.  $D = \mathbb{N}$ 

$$C = \mathbb{Z}$$

 $f: \mathbb{N} \to \mathbb{Z}$ 

$$n \mapsto y = f(n) = n - 4$$



5.  $\mathbf{D}=\mathbf{C}=\mathbb{R}$ 

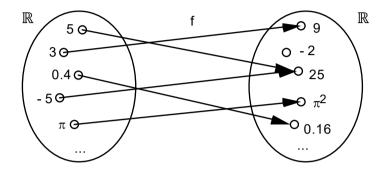
$$p: \mathbb{R} \to \mathbb{R}$$

p: 
$$\mathbb{R} \to \mathbb{R}$$
  
 $x \mapsto y = p(x) = \frac{x^3 - 3}{2x^2 + 1}$ 

## Representation of a function

Ex.: f: 
$$\mathbb{R} \to \mathbb{R}$$
  
  $x \mapsto y = f(x) = x^2$ 

#### Arrow diagram



#### Table (Table of values)

X	у
1	1
3	9
5	25
- 5	25
0.4	0.16

## Graph

