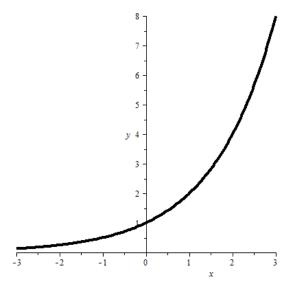
Exponential function

Definition

f: $D \to \mathbb{R}$ $(D \subseteq \mathbb{R})$ $x \mapsto y = f(x) = c \cdot a^x$ $(a \in \mathbb{R}^+ \setminus \{1\}, c \in \mathbb{R} \setminus \{0\})$ a > 1: exponential **growth** a < 1: exponential **decay**

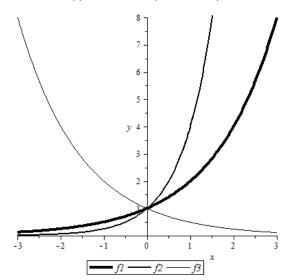
Graph

1. $y = f(x) = 2^x$ (c = 1, a = 2)



2. Parameter a (varying a, keeping c constant)

$$y = f_1(x) = 2^x$$
 (c = 1, **a = 2**)
 $y = f_2(x) = 4^x$ (c = 1, **a = 4**)
 $y = f_3(x) = (\frac{1}{2})^x$ (c = 1, **a = 1**)



3. Parameter c

(varying c, keeping a constant)

$$y = f_1(x) = 2^x$$

$$y = f_2(x) = 3 \cdot 2^x$$

$$y = f_3(x) = \frac{1}{2} \cdot 2^x$$

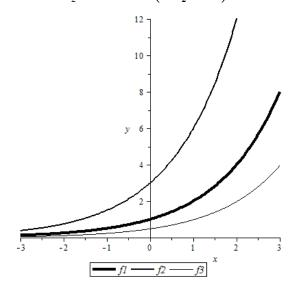
$$(c = 1, a = 2)$$

$$y = f_2(x) = 3 \cdot 2^x$$

$$(c = 3, a = 2)$$

$$y = f_3(x) = \frac{1}{2} \cdot 2^{x}$$

$$\left(\mathbf{c} = \frac{1}{2}, \mathbf{a} = 2\right)$$



4.
$$y = f_1(x) = 10 \cdot 2^x$$

$$(c = 10, a = 2)$$

$$y = f_2(x) = 20 \cdot 0.25^x$$

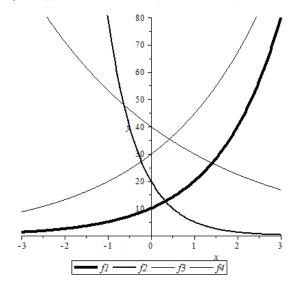
$$(c = 20, a = 0.25)$$

$$y = f_3(x) = 40 \cdot 0.75^x$$

$$(c = 40, a = 0.75)$$

$$y = f_4(x) = 30 \cdot 1.5^x$$

$$(c = 30, a = 1.5)$$



Examples

1. Compound interest (exponential **growth**)

$$\begin{array}{ll} C_n = C_0 \cdot q^n & C_0 = \text{initial capital} \\ C_n = \text{capital after n compounding periods} \\ n = \text{number of compounding periods (often: 1 compounding period} = 1 \text{ year)} \\ q = \text{interest/growth factor} = 1 + r \quad (r > 0, q > 1) \\ r = \text{interest rate per compounding period} \\ Ex.: \qquad C_0 := 1000, r := 2\% = 0.02 \implies q = 1.02 \implies C_n = 1000 \cdot 1.02^n \end{array}$$

2. Consumer price index (exponential decay)

$$P(t) = P_0 \cdot q^t \qquad P_0 = \text{initial price / initial purchasing power} \\ P(t) = \text{price / purchasing power at time t (often: t in years)} \\ q = \text{decay factor} = 1 + r \quad (r < 0, q < 1) \\ \text{Ex.:} \qquad P_0 := 100, r := -3\% = -0.03 \implies q = 0.97 \implies P(t) = 100 \cdot 0.97^t$$